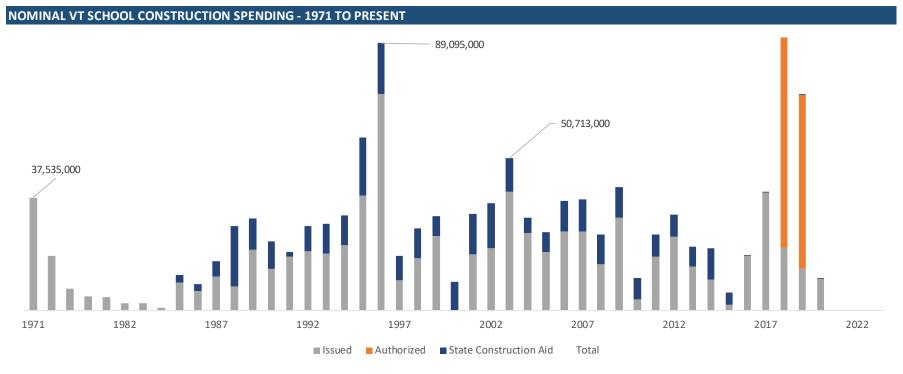




HISTORY OF LOCAL SCHOOL BOND ISSUANCE FEBRUARY 20TH, 2020

Historical Bond Issuance Activity (Nominal \$)

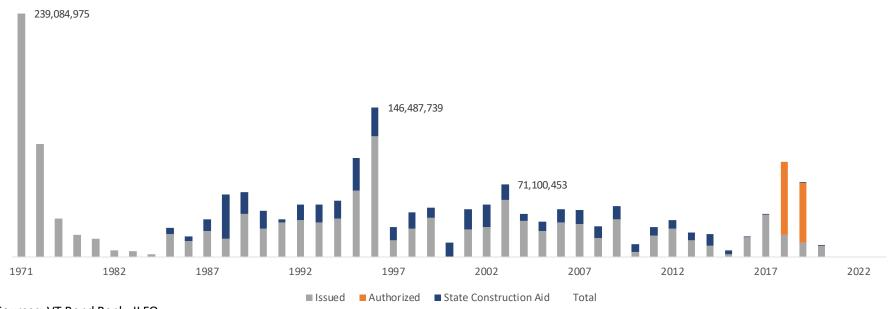


Sources: VT Bond Bank; JLFO

- Unadjusted dollars
- Exclusively reflects Bond Bank data for issuance activity (i.e. loans through private banks or other sources not part of dataset)
- Bond Bank made \$784.61 million in loans to an estimated 543 projects over past 50 years

Historical Bond Issuance Activity (Real \$)

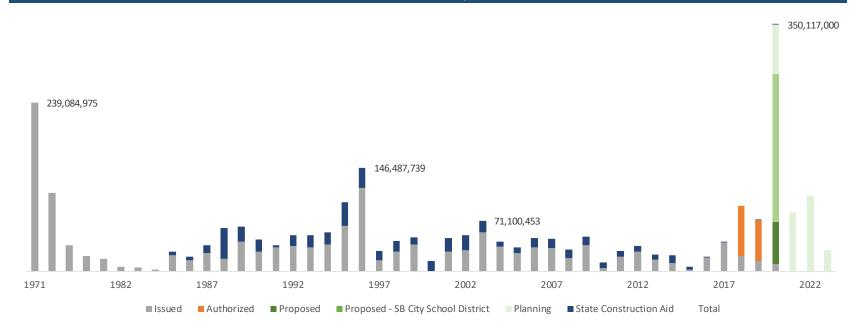
URBAN CPI ADJUSTED VT SCHOOL CONSTRUCTION SPENDING - 1971 TO PRESENT



- Sources: VT Bond Bank; JLFO
- Dollars adjusted using urban CPI from BLS; does not consider construction cost indices
- Exclusively reflects Bond Bank data for issuance activity (i.e. loans through private banks or other sources not part of dataset)
- On inflation adjusted basis, Bond Bank made \$1.48 billion in loans to an estimated 543 projects over past 50 years

Projected Bond Issuance (Real \$)

URBAN CPI ADJUSTED VT SCHOOL CONSTRUCTION SPENDING - 1971 TO PRESENT W/ESTIMATED PIPELINE OF LOCAL SCHOOL DISTRICT BONDS



| | 1971 TO 1980 | |
|-------------|--------------|---------------|
| | # | \$ |
| > = \$10 MM | 11 | \$170,433,854 |
| <\$10 MM | 73 | 255,781,723 |
| Total | 84 | \$426,215,577 |

| 1981 TO 1990 | | |
|--------------|---------------|--|
| # | \$ | |
| 1 | \$13,263,696 | |
| 132 | 150,650,660 | |
| 133 | \$163,914,356 | |

| 1991 TO 2000 | | |
|--------------|---------------|--|
| # | \$ | |
| 5 | \$60,437,313 | |
| 153 | 345,285,405 | |
| 158 | \$405,722,718 | |

| 2001 TO 2010 | | |
|--------------|---------------|--|
| # | \$ | |
| 6 | \$127,992,948 | |
| 92 | 171,022,469 | |
| 98 | \$299,015,417 | |

| | 2011 TO 2020 | |
|-------------|--------------|---------------|
| | # | \$ |
| > = \$10 MM | 4 | \$161,642,888 |
| < \$10 MM | 68 | 153,329,282 |
| Total | 72 | \$314,972,170 |

| TOTAL HISTORIC | | | |
|----------------|-----------------|--|--|
| # | \$ | | |
| 27 | \$533,770,699 | | |
| 518 | 1,076,069,539 | | |
| 545 | \$1,609,840,238 | | |

| PROPOSED OR PLANNING | | | |
|----------------------|---------------|--|--|
| # | \$ | | |
| 10 | \$534,400,000 | | |
| 7 | 25,800,000 | | |
| 17 | \$560,200,000 | | |

Sources: VT Bond Bank; JLFO; Vermont Superintendents Association

